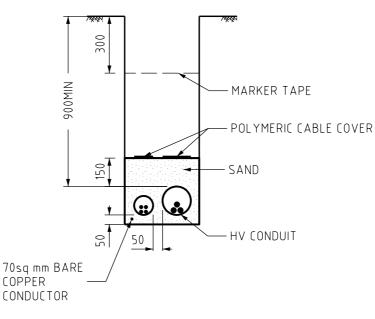


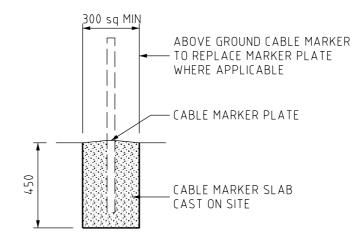
ROAD CROSSING (BETWEEN KERBS)

SCALE 1:20



DUCTED (OUTSIDE TYPICAL 750 ALIGNMENT)

SCALR 1:20



CABLE MARKERS

SCALE 1:20 REFER NOTE 13 DRAWING \$02-02-06-01

SCALE 1:20

300

NIM006

ROAD AUTHORITY ADVICE OR

70sq mm BARE

CONDUCTOR

SCALE 1:20

COPPER

300

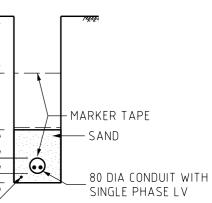
150

1. REFER TO DRAWING S02-02-06-01 FOR ALL TRENCHING NOTES.

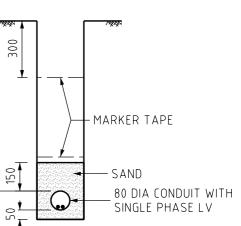
NOTES:

- 2. POLYMERIC CABLE COVERS REQUIRED IN ALL TRENCH SECTIONS OUTSIDE OF THE
- 3. POLYMERIC CABLE COVERS TO BE INSTALLED OVER AND EXTENDED 2m EITHER SIDE
- 4. ALL TRENCH MAX DEPTH AT 1200 UNLESS PRIOR APPROVAL

										DES	N.S.		POWE	ER STANDARD DRAWING	
										DRN	G.I.	CIVIL			
										CKD	N.S.			OUTSIDE OF PWC	
			AMEND STREETLIGHT CONDUIT POSITION. UPDATE DIMENSIONS.	C.C	N0V'21	B.V.	A.N.		PowerWater	APP			D RESERVE ALLOCATION AREAS		
										SCAL	.E 1:15				
			ROAD CROSSING CROSS SECTION MADE OBSOLETE. MIN & MAX DEPTH ADDED & NOTE 4 ADDED.	C.C	JUN'19	B.V.	B.C.			ISSU	ED JUNE 1991	د ۸	DRAWING	S02-02-06-03	
		NO	DESCRIPTION	DRN	DATE	CKD	APPC	7	NORTHERN TERRITORY	ALL	DIM. IN mm	AJ	NUMBER	502-02-00-03	/14
		AMENDMENTS								DRAFTING STANDARD TO A.S.1100		A.S.1100	AD PRODUCT - DO NOT AMEND MANUALLY		AMDT



STREET LIGHTING CIRCUITS (ONLY)



HOUSE SERVICES (ONLY)

FOOTPATH ALLOCATION EXCEPT FOR STREETLIGHT AND SERVICE TRENCHES. OF CABLE JOINTS AND 2m IN FRONT OF TERMINATIONS (eq PACKAGE SUBSTATIONS AND RMUS)